Brit. J. Phil. Sci. 0 (2015), 1-34

# Bayesian Cognitive Science, Unification, and Explanation Matteo Colombo and Stephan Hartmann

#### ABSTRACT

It is often claimed that the greatest value of the Bayesian framework in cognitive science consists in its unifying power. Several Bayesian cognitive scientists assume that unification is obviously linked to explanatory power. But this link is not obvious, as unification in science is a heterogeneous notion, which may have little to do with explanation. While a crucial feature of most adequate explanations in cognitive science is that they reveal aspects of the causal mechanism that produces the phenomenon to be explained, the kind of unification afforded by the Bayesian framework to cognitive science does not necessarily reveal aspects of a mechanism. Bayesian unification, nonetheless, can place fruitful constraints on causal—mechanical explanation.

- 1 Introduction
- 2 What a Great Many Phenomena Bayesian Decision Theory Can Model
- 3 The Case of Information Integration
- 4 How Do Bayesian Models Unify?
- 5 Bayesian Unification: What Constraints Are There on Mechanistic Explanation?
  - **5.1** *Unification constrains mechanism discovery*
  - **5.2** *Unification constrains the identification of relevant mechanistic factors*
  - 5.3 Unification constrains confirmation of competitive mechanistic models
- 6 Conclusion

Appendix

#### 1 Introduction

A recurrent claim made in the growing literature in Bayesian cognitive science is that one of the greatest values of studying phenomena such as perception, action, categorization, reasoning, learning, and decision making within the framework of Bayesian decision theory<sup>1</sup> consists in the unifying power of this

The label 'Bayesian' in this field is a placeholder for a set of interrelated principles, methods, tools, and problem-solving procedures whose hard core is the Bayesian rule of

modelling framework. Josh Tenenbaum and colleagues, for example, emphasize that Bayesian decision theory provides us with a 'unifying mathematical language for framing cognition as the solution to inductive problems' (Tenenbaum *et al.* [2011], p. 1285).

An assumption often implicit in this literature is that unification obviously bears on explanation. Griffiths et al. ([2010], p. 360), for example, claim that 'probabilistic models provide a unifying framework for explaining the inferences that people make in different settings'. Clark ([2013], p. 201) writes that 'one way to think about the primary "added value" of these [kinds of Bayesian] models is that they bring perception, action, and attention into a single unifying framework. They thus constitute the perfect explanatory partner [...] for recent approaches that stress the embodied, environmentally embedded, dimensions of mind and reason' (emphasis added). Even more explicit is Friston ([2009], [2010]). He suggests that the unification afforded to cognitive science by the Bayesian framework might be driven by a specific hypothesis, which he calls the 'free-energy principle', concerning how different phenomena are brought about by a single type of mechanism. Friston writes: 'If one looks at the brain as implementing this scheme (minimizing a variational bound on disorder), nearly every aspect of its anatomy and physiology starts to make sense' (Friston [2009], p. 293); 'a recently proposed free-energy principle for adaptive systems tries to provide a unified account of action, perception and learning [...] the principle [can] account for many aspects of brain structure and function and lends it the potential to unify different perspectives on how the brain works' (Friston [2010], p. 127). Along the same lines, Hohwy ([2013], p. 1) claims that the idea that brains are kinds of Bayesian machines constantly attempting to minimizing prediction errors 'has enormous unifying power and yet it can explain in detail too'.

However, the link between unification and explanation is far from obvious (Morrison [2000]). It is not clear in which sense the kind of unification produced by Bayesian modelling in cognitive science is explanatory. If the relationship between unification, explanation, and Bayesian modelling in cognitive science is elucidated, then the debate over the virtues and pitfalls of the Bayesian approach (Jones and Love [2011]; Bowers and Davis [2012a], [2012b]; for a reply, see Griffiths *et al.* [2012]) will make a step forward.

The goal of the present article is to elucidate such a relationship. After an overview of the Bayesian framework and of the variety of phenomena recently studied within this framework in cognitive science (Section 1), we ask how

conditionalization, which prescribes how the probability of a hypothesis should be updated based on new evidence.

unification is produced within Bayesian cognitive science. To address this question, we focus on the case of cue combination (Section 2). This case illustrates how diverse phenomena can be unified within the Bayesian framework. It will help us to argue that unification in Bayesian cognitive science is driven by the mathematics of Bayesian decision theory, rather than by some causal hypothesis concerning how different phenomena are brought about by a single type of mechanism (Section 3). As there is no agreement on cases or accounts of genuine explanation, we shall not assume that Bayesian unification necessarily contributes (or fails to contribute) explanatory power. We shall focus our attention on the relationship between Bayesian unification and causal-mechanical explanation, assuming that one prominent feature of many adequate explanations of cognitive phenomena is that they reveal at least some relevant aspects of the mechanisms that produce those phenomena. Given this plausible assumption, the second question we ask concerns what types of constraints Bayesian unification can place on causal-mechanical explanation in cognitive science. We shall address this question, showing that some features of Bayesian unification can play at least a heuristic role in the discovery and confirmation of the mechanisms of some cognitive phenomena (Section 4). If these heuristics contribute to revealing some relevant aspects of the mechanisms that produce phenomena of interest, then Bayesian unification has genuine explanatory traction. Our novel contribution to existing literature is summarized in the conclusion.

### 2 What a Great Many Phenomena Bayesian Decision Theory Can Model

Statistical inference is the process of drawing conclusions about an unknown distribution from data generated by that distribution. Bayesian inference is a type of statistical inference where data (evidence or new information) are used to update the probability that a hypothesis is true. Probabilities are used to represent degrees of belief in different hypotheses (or propositions). At the core of Bayesian inference and Bayesian epistemology, there is a rule of conditionalization that prescribes how to revise degrees of belief in different hypotheses in response to new data.

Consider an agent who is trying to infer the process that generated some data, d. Let H be a set of (exhaustive and mutually exclusive) hypotheses about this process (known as 'hypothesis space'). For each hypothesis  $h \in H$ , P(h) is the probability that the agent assigns to h being the true generating process, prior to observing data d. P(h) is known as the 'prior' probability. The Bayesian rule of conditionalization prescribes that, after observing data d, the agent should update P(h) by replacing it with P(h|d) (known as the 'posterior probability'). To execute the rule of conditionalization, the agent

multiplies the prior, P(h), by the likelihood, P(d|h), as stated by Bayes's theorem,<sup>2</sup>

$$P(h|d) = \frac{P(d|h)P(h)}{\sum_{h \in H} P(d|h)P(h)},\tag{1}$$

where P(d|h) is the probability of observing d if h were true (known as 'likelihood'), and the sum in the denominator ensures that the resulting probabilities sum to one. According to Equation (1), the posterior probability of h is directly proportional to the product of its prior probability and likelihood, relative to the sum of the products and likelihoods for all alternative hypotheses in hypothesis space H. The rule of conditionalization prescribes that the agent should adopt the posterior P(h|d) as a revised probability assignment for h: the new probability of h should be proportional to its prior probability multiplied by its likelihood.

Bayesian conditionalization alone does not specify how an agent's beliefs should be used to generate a decision or an action. How to use the posterior distribution to generate a decision is described by Bayesian decision theory, and requires the definition of a loss (or utility) function, L(A, H). For each action  $a \in A$ —where A is the space of possible actions or decisions available to the agent—the loss function specifies the relative cost of taking action a for each possible  $h \in H$ . To choose the best action, the agent calculates the expected loss for each a, which is the loss averaged across the possible a, weighted by the degree of belief in a. The action with the minimum expected loss is the best action that the agent can take given her beliefs.

Cognitive scientists have been increasingly using Bayesian decision theory as a modelling framework to address questions about many different phenomena. As a framework, Bayesian decision theory is comprised of a set of theoretical principles and tools grounded in Bayesian belief updating. Bayesian models are particular mathematical equations that are derived from such principles. Despite several important differences, all Bayesian models share a common core structure. They capture a process that is assumed to generate some observed data by specifying: (i) the hypothesis space under consideration; (ii) the prior probability of each hypothesis in the hypothesis space; and (iii) the relationship between hypotheses and data. The prior of each hypothesis is updated in light of new data according to Bayesian conditionalization, which yields new probabilities for each hypothesis. Bayesian models allow us

Bayes's theorem is a provable mathematical statement that expresses the relationship between conditional probabilities and their inverses. Bayes's theorem expressed in odds form is known as Bayes's rule. The rule of conditionalization is instead a prescriptive norm that dictates how to reallocate probabilities in light of new evidence or data.

to evaluate different hypotheses about some generative process, and to make inferences based on this evaluation.

Most Bayesian models of cognition target specific cognitive phenomena by defining the computational problem underlying a phenomenon of interest and its optimal solution. In many such models, questions about the phenomenon of interest are explored in terms of solutions to the problem of learning about the distribution responsible for generating observed data. Causal learning, for example, can be modelled as the problem of learning the causal structure, associated with a certain probability distribution, responsible for generating some observed events; categorization can be framed as the problem of learning the distribution responsible for generating the exemplars of a category; perception can be understood as the problem of inferring the state of the world that produced current sensory input. So, most Bayesian models of cognition are hypotheses formulated in probabilistic terms about the type of computational problem that must be solved by an agent in order for the agent to display certain cognitive phenomena. As will be made clear in the following sections, most Bayesian models are not hypotheses about the mechanisms that produce particular cognitive phenomena. They typically say nothing about the spatiotemporally organized components and causal activities that may produce particular cognitive phenomena, other than that such components and activities—whatever they are—must yield a solution with particular properties to a specific computational problem.<sup>3</sup>

Among the phenomena recently modelled within the Bayesian framework are categorization (Anderson [1991]; Kruschke [2006]; Sanborn *et al.* [2010]; see also Danks [2007]), causal reasoning (Pearl [2000]; Griffiths and Tenenbaum [2009]), judgement and decision making (Griffiths and Tenenbaum [2006]; see also Oaksford and Chater [2007]; Beck *et al.* [2008]), reasoning about other agents' beliefs and desires (Baker *et al.* [2011]), perception (Knill and Richards [1996]), illusions (Weiss *et al.* [2002]), psychosis (Fletcher and Frith [2009]), motor control (Körding and Wolpert [2004];

Marr's ([1982]) three-level framework of analysis is often used to put into sharper focus the nature of Bayesian models of cognition (see Griffiths *et al.* [2010]; Colombo and Seriès [2012]; Griffiths *et al.* [2012]). Marr's computational level specifies the problem to be solved in terms of some generic input—output mapping, and of some general principle by which the solution to the problem can be computed. In the case of Bayesian modelling, if the problem is one of extracting some property of a noisy stimulus, the general principle is Bayesian conditionalization and the generic input—output mapping that defines the computational problem is a function mapping the noisy sensory input to an estimate of the stimulus that caused that input. It is 'generic' in that it does not specify any particular class of rules for generating the output. Such a class is defined at the algorithmic level. The algorithm specifies how the problem can be solved. Many Bayesian models belong to this level, since they provide us with one class of methods for producing an estimate of a stimulus variable as a function of noisy and ambiguous sensory information. The level of implementation is the level of physical parts and their organization; it describes the biological mechanism that carries out the algorithm.

Wolpert and Landy [2012]), and language (Xu and Tenenbaum [2007]; Goldwater *et al.* [2009]; Perfors *et al.* [2011]).<sup>4</sup>

This overview should be sufficient to give a sense of the breadth of the phenomena that can be modelled within the Bayesian framework. Given this breadth, it is worth asking how unification is actually produced within Bayesian cognitive science. To answer this question we turn to examine the case of cue integration. The reasons why we focus on this case are twofold. First, cue integration is one of the most studied phenomena within Bayesian cognitive science. In fact, cue integration 'has become the poster child for Bayesian inference in the nervous system' (Beierholm et al. [2008]). So, we take this case to be paradigmatic of the Bayesian approach. Second, sensory cue integration has been claimed to be '[p]erhaps the most persuasive evidence' for the hypotheses that brains perform Bayesian inference and encode probability distributions (Knill and Pouget [2004], p. 713; for a critical evaluation of this claim, see Colombo and Seriès [2012]). So, we believe that this case is particularly helpful for exploring the question of which constraints Bayesian unification can place on causal-mechanical explanation in cognitive science, which will be the topic of Section 4.

#### 3 The Case of Information Integration

Which strategy could our cognitive system use to combine information from different sources so as to produce adaptive behaviour? One fruitful way to explore this question is within the Bayesian framework (Bovens and Hartmann [2003]; for a review focused on the Bayesian approach to perceptual integration, see Trommershäuser *et al.* [2011]). From a Bayesian perspective, the task of integrating different pieces of information is characterized unambiguously and precisely. To carry out this task, cognitive systems must weigh information from different sources by their respective reliabilities. How much weight is given to each piece of information is determined as a function of prior knowledge and the uncertainty associated with each piece of information. Let us make this idea precise.

Call S a random variable that takes on one of a set of possible values  $s_1, \ldots, s_n$  of some physical property. A physical property of an object is any measurable property of that object—for example, length. The value  $s_1$  of S describes the state of that object with respect to that property at a moment in time. Call M a sequence of measurements  $m_1, \ldots, m_n$  of a physical property. M can be understood as a sequence of 'cues' or signals, which can be obtained from different sources of information (or modalities). Call  $M_i$  and  $M_j$  two

<sup>&</sup>lt;sup>4</sup> Another list of phenomena and references is given by Eberhardt and Danks ([2011], Appendix), who also emphasize that 'Bayesian models of learning and inference have been proposed for just about every major phenomenon in cognitive science' ([2011], p. 390).

sequences of measurements obtained, respectively, through modalities i and j. Measurements  $M_i$  and  $M_j$  can be corrupted by noise, which can cause particular measurements  $m_i$  and  $m_j$  to yield the wrong value for a given s. Given two sequences of measurements,  $M_i$  and  $M_j$ , of the property S, and assuming that their noises are independent, i the likelihood function  $P(M_i, M_j|S)$  can be derived, which describes how likely it is that any value of S gives rise to measurements  $(M_i, M_j)$ . If we assume that the prior P(S) is uniform (that is, a constant), i and we know the mean and variance of the probability distributions associated with the sequences of measurements  $M_i$  and  $M_j$  in isolation, we can derive the mean and variance of the Bayes-optimal bimodal estimate in the following way: If  $\sigma_{M_i}^2$  is the variance of the estimate of S based on measurements ('cues' or signals) from the source i, and  $\sigma_{M_j}^2$  is the variance of the estimate of S based on measurements from the source S, and the likelihoods are Gaussian, that is,

$$P(M_i|S) \propto exp(-\frac{(M_i - S)^2}{2\sigma_{M_i}^2}),\tag{2}$$

$$P(M_j|S) \propto exp(-\frac{(M_j - S)^2}{2\sigma_{M_j}^2}),$$
 (2')

then the posterior distribution of S given  $M_i$  and  $M_j$  will also be a Gaussian. From Bayes's theorem and Equations (2) and (2'), it follows that:

$$P(S|M_{i}, M_{j}) \propto exp\left(-\frac{(M_{i} - S)^{2}}{2\sigma_{M_{i}}^{2}} - \frac{(M_{j} - S)^{2}}{2\sigma_{M_{j}}^{2}}\right) \propto exp\left(-\frac{\left(S - \frac{\sigma_{M_{i}}^{2}M_{j} + \sigma_{M_{j}}^{2}M_{i}}{\sigma_{M_{i}}^{2} + \sigma_{M_{j}}^{2}}\right)^{2}}{2\frac{\sigma_{M_{i}}^{2}\sigma_{M_{i}}^{2} + \sigma_{M_{j}}^{2}}{\sigma_{M_{i}}^{2} + \sigma_{M_{j}}^{2}}}\right)$$
(3)

- Different modalities are independent when the conditional probability distribution of either, given the observed value of the other, is the same as if the other's value had not been observed. In much work on cue integration, independence has generally been assumed. This assumption can be justified empirically by the fact that the cues come from different, largely separated sensory modalities—for example, by the fact that the neurons processing visual information are far apart from the cortical neurons processing haptic information in the cortex. If the cues are less clearly independent, such as, for example, texture and linear perspective as visual cues to depth, cue integration should take into account the covariance structure of the cues (see Oruç et al. [2003]).
- To say that the Bayesian prior is uniform is to say that all values of S are equally likely before any measurement M<sub>i</sub>. This assumption can be justified by the fact that, for example, experimental participants have no prior experience with a given task, and thus no prior knowledge as to which values of S are more or less likely to occur in the experiment.

The maximum of this distribution is also the mean of the following Gaussian:

$$S = \frac{\sigma_{M_i}^2}{\sigma_{M_i}^2 + \sigma_{M_j}^2} M_j + \frac{\sigma_{M_j}^2}{\sigma_{M_i}^2 + \sigma_{M_j}^2} M_i.$$
 (4)

This mean will fall between the mean estimates given by each isolated measurement (if they differ) and will tend to be pushed towards the most reliable measurement. Its variance is:

$$\sigma_S^2 = \frac{\sigma_{M_i}^2 \sigma_{M_j}^2}{\sigma_{M_i}^2 + \sigma_{M_i}^2}.$$
 (5)

The combined reliability is then equal to the sum of individual sources reliabilities:

$$\frac{1}{\sigma_S^2} = \frac{1}{\sigma_{M_i}^2} + \frac{1}{\sigma_{M_i}^2}.$$
 (6)

This entails that the reliability of the estimate of S based on the Bayesian integration of information from two different sources, i and j, will always be greater than that based on information from each individual source alone.

In sum, if different random variables are normally distributed (that is, they are Gaussians), then the reliabilities (that is, inverse variances) of their distributions add. The Bayesian strategy to integrate information from different sources (or cues) corresponding to these random variables is to assign a weight to each source proportional to its reliability (for a full mathematical proof of this result, see Hartmann and Sprenger [2010]). The mean of the resulting, integrated posterior distribution is the sum of the means of the distributions corresponding to the individual sources, each weighted by their reliability, as shown in Equation (4). This resulting integrated distribution will have minimal variance. Call this 'linear model for maximum reliability'.

This type of model has been used to account for several phenomena, including sensory, motor, and social phenomena. Ernst and Banks ([2002]) considered the problem of integrating information about the size of a target object from vision and touch. They asked their experimental participants to judge which of two sequentially presented objects was the taller. Participants could make this judgement by relying on vision alone, touch alone, or vision and touch together. For each of these conditions, the proportion of trials in which the participant judged that the 'comparison stimulus object' (with variable height) was taller than the 'standard stimulus object' (with fixed height) was plotted as a function of the height of the comparison stimulus. These psychometric functions represented the accuracy of participants' judgements, and were well fit by cumulative Gaussian functions, which provided the

variances  $\sigma_V^2$  and  $\sigma_T^2$  for the two within-modality distributions of judgements. It should be noted that various levels of noise were introduced in the visual stimuli to manipulate their reliability. From the within-modality data, and in accordance with Equations (3)-(5), Ernst and Banks could derive a Bayesian integrator of the visual and tactile measurements obtained experimentally. They assumed that the loss function of their participants was quadratic in error—that is,  $L(S, f(M_i)) = (S - f(M_i))^2$ —so that the predicted optimal estimate based on both sources of information was the mean of the posterior (as per Equation (4)). The predicted variance  $\sigma_{VT}^2$  of the visual–tactile estimates was found to be very similar to the one observed experimentally when participants used both visual and tactile information to make their judgements. Participants' performance was consistent with the claim that observers combine cues linearly with the choice of weights that minimize quadratic loss. As predicted by Equation (5), visual dominance was observed when the visual stimulus had low or no noise—that is, when the visual estimate had low variance. Conversely, the noisier the visual stimulus, the more weight was given by participants to tactile information. From these results, Ernst and Banks ([2002]) concluded that humans integrate visual and haptic information in a statistically optimal fashion.

Exactly the same types of experimental and modelling approaches were adopted by Knill and Saunders ([2003], p. 2539) to 'test whether the human visual system integrates stereo and texture information to estimate surface slant in a statistically optimal way', and by Alais and Burr ([2004]) to test how visual and auditory cues could be integrated to estimate spatial location. Their behavioural results were predicted by a Bayesian linear model of the type described above, where information from each available source is combined to produce a stimulus estimate with the lowest possible variance.

These results demonstrate that the same type of model could be used to account for perceptual phenomena such as multi-modal integration (Ernst and Banks [2002]), uni-modal integration (Knill and Saunders [2003]), and the 'ventriloquist effect'—that is, the perception of speech sounds as coming from a spatial location other than their true one (Alais and Burr [2004]).

Besides perceptual phenomena, the same type of model can be used to study sensorimotor phenomena. In Körding and Wolpert's ([2004]) experiment, participants had to reach a visual target with their right index finger. Participants could never see their hands; on a projection-mirror system, they could see, instead, a blue circle representing the starting location of their finger, a green circle representing the target, and a cursor representing the finger's position. As soon as they moved their finger from the starting position, the cursor disappeared, shifting laterally relative to the actual finger location. The hand was never visible. Midway during the reaching movement, visual feedback of the cursor centred at the displaced finger position was flashed, which

provided information about the current lateral shift. On each trial, the lateral shift was randomly drawn from a Gaussian distribution, which Körding and Wolpert referred to as 'true prior'. The reliability of the visual feedback provided halfway to the target was manipulated from trial to trial by varying its degree of blur. Participants were instructed to get as close as possible to the target with their finger by taking into account the visual feedback displayed midway through their movement. In order to reach the target on the basis of the visual feedback, participants had to compensate for the lateral shift. If participants learned the prior distribution of the lateral shift (that is, the 'true prior'), took into account how reliable the visual feedback was (that is, the likelihood of perceiving a lateral shift  $x_{\text{perceived}}$  when the true lateral shift is  $x_{\text{true}}$ ), and combined these pieces of information in a Bayesian way, then participants' estimate of  $x_{\text{true}}$  of the current trial given  $x_{\text{perceived}}$  should have moved towards the mean of the prior distribution  $P(x_{true})$  by an amount that depended on the reliability of the visual feedback. For Gaussian distributions this estimate is captured by Equation (4), and has the smallest mean squared error. It is a weighted sum of the mean of the 'true prior' and the perceived feedback position:

$$x = \frac{\sigma_{x_{perceived}}^2}{\sigma_{x_{perceived}}^2 + \sigma_{x_{true}}^2} \mu_{x_{true}} + \frac{\sigma_{x_{true}}^2}{\sigma_{x_{perceived}}^2 + \sigma_{x_{true}}^2} x_{perceived}.$$
 (4')

Körding and Wolpert found that the participants' performances matched the predictions made by Equation (4'). They concluded that participants 'implicitly use Bayesian statistics' during their sensorimotor task, and 'such a Bayesian process might be fundamental to all aspects of sensorimotor control and learning' ([2006], p. 246).

Let us conclude this section by turning to social decision making. Sorkin *et al.* ([2001]) investigated how groups of people can combine information from their individual members to make an effective collective decision in a visual detection task. The visual detection task consisted in judging whether a visual stimulus presented in each experimental trial was drawn either from a 'signal-plus-noise' or from a 'noise-alone' distribution. Each participant had, first, to carry out the task individually; after the individual sessions, participants were tested in groups, whose size varied between three and ten members.

A model conceptually identical to the one used in research in multi-sensory perception was adopted. Each individual member of the group corresponded to a source of information, whose noise was assumed to be Gaussian and independent of the noise from other sources. Individual group members' decisions, i, in the task were based on their noisy perceptual estimates, which could be modelled as Gaussian distributions with mean  $\mu_i$  and standard deviation  $\sigma_i$ . The collective decision was generated by weighing each individual's

decision proportionally by the individual's competence at the task—where competence is the inverse of the variance of individual's decisions,  $\sigma_i^2$ . According to Sorkin and colleagues' model of social decision making, in reaching a collective decision, individual group members, i, communicated a measure of confidence in their decisions. The measure communicated to the group corresponded to both  $\mu_i$  and  $\sigma_i$ . Individual and group psychometric functions were fit with a cumulative function, with bias b and variance  $\sigma^2$ . The slope,  $s_i$ , of this function provides an estimate of the reliability of the individual estimates (that is, the individual's competence at the task). Thus,

$$s_i = \frac{1}{\sqrt{2\pi\sigma_i^2}}. (7)$$

A large  $s_i$  corresponds to small variance, and hence to highly reliable decisions. Now, for groups of n members that have a specified mean, variance, and correlation, the group bias,  $b_{\text{group}}$ , is given in terms of the individual biases as:

$$b_{group} = \frac{\sum_{i=1}^{n} s_i^2 b_i}{\sum_{i=1}^{n} s_i^2}.$$
 (8)

And the group slope (that is, group reliability),  $s_{\text{group}}$ , is given as:

$$s_{group} = \sqrt{\sum_{i=1}^{n} s_i^2}.$$
 (9)

Equations (8) and (9) are derived from Equation (4) above, as they specify that a statistically optimal way to integrate information during collective decision making is to form a weighted average of each individual members' judgements. This model was shown to accurately predict group performance. Consistent with the model, the group's performance was generally better than individual performances. When individual decisions were collectively discussed, performance generally accrued over and above the performance of the individual members of the group. Inconsistent with the model's predictions, performance tended to decrease as group size increased. This finding, however, was not attributed to inefficiency in combining the information provided by individual members' judgements. Rather, Sorkin and colleagues explained it in terms of a decrease 'in member detection efforts with increased group size' (Sorkin et al. [2001], p. 200).

Bahrami *et al.* ([2010]) performed a similar study. They investigated pairs of participants making collective, perceptual decisions. Psychometric functions for individual participants and pairs were fit with a cumulative Gaussian function. They compared the psychometric functions derived from experimental data to the predictions made by four models, one of which was the linear model for maximum reliability. In line with Sorkin and colleagues' ([2001]) results, and consistently with Equation (8), and Equation (9), pairs with

similarly perceptually sensitive individuals (that is, similarly reliable) were found to produce collective decisions that were close to optimal. Decisions of pairs of individuals with different sensitivities, however, were best predicted by a different model, according to which the type of information communicated between individuals i during collective decision making is the ratio  $\mu_i/\sigma_i$  (that is, a z-score of the distribution of their individual decisions). The resulting model assumes that during collective decision making there is a systematic failure in aggregating individual information such that decisions of the least reliable individual in the group are over-weighted. As the difference between two observers' perceptual sensitivities increases, collective decisions are worse than the more sensitive individual's decision. Hence, according to this model, collective decisions rarely outperform the individual decisions of their best members.

### 4 How Do Bayesian Models Unify?

The kind of unification afforded by Bayesian models to cognitive phenomena does not reveal *per se* the causal structure of a mechanism. The unifying power of the Bayesian approach in cognitive science arises in virtue of the mathematics that it employs: this approach shows how a wide variety of phenomena obey regularities that are captured by few mathematical equations. Such equations do not purport to capture the causal structure underlying a given phenomenon. Bayesian modelling does not typically work by formulating an encompassing hypothesis about the world's causal relations. And Bayesian unification does not necessarily (or typically) reveal the type of causal mechanism that might be responsible for various phenomena. The case of information integration illustrates these two points well.

The fact that a common mathematical model of the type captured by Equation (4) can be applied to a range of diverse phenomena, from sensory cue integration to instances of collective decision making, does not warrant by itself that we have achieved a causal unification of these phenomena. The applicability of the model to certain phenomena, furthermore, is constrained by general mathematical results, rather than by evidence about how certain types of widespread regularities fit into the causal structure of the world. Let us substantiate these claims in light of the basic idea underlying the unificationist account of explanation.

According to the unificationist account of explanation, explanation is a matter of unifying a range of diverse phenomena with a few argument patterns (Kitcher [1989]; see also Friedman [1974]). The basic idea is that 'science advances our understanding of nature by showing us how to derive descriptions of many phenomena, using the same pattern of derivation again and again, and in demonstrating this, it teaches us how to reduce the number of facts that

we have to accept as ultimate' (Kitcher [1989], p. 423). Kitcher makes this idea precise by defining a number of technical terms. For our purposes, it suffices to point to the general form of the pattern of derivation involved in our case study. Spelling out this pattern will make it clear how the applicability of a Bayesian model to certain phenomena is constrained by general mathematical results, rather than by evidence about how certain types of widespread regularities fit into the causal structure of the world.<sup>7</sup>

Let us consider a statement like, 'the human cognitive system integrates visual and tactile information in a statistically optimal way'. This statement can be associated with a mathematical, probabilistic representation that abstracts away from the concrete causal relationships that can be picked out by the statement. Following Pincock's ([2012]) classification, we can call this type of mathematical representation 'abstract acausal'. The mathematical representation specifies a function from a set of inputs (that is, individual sources of information) to a set of outputs (that is, the information resulting from integration of individual sources). The function captures what 'to integrate visual and tactile information in a statistically optimal way' could mean. In order to build such a representation, we may define two random variables (on a set of possible outcomes, and probability distributions), respectively associated with visual and tactile information. If these variables have certain mathematical properties (that is, they are normally distributed and their noises are independent), then one possible mathematical representation of the statement corresponds to Equation (4), which picks out a family of linear models (or functions) of information integration for maximal reliability.

According to this type of mathematical representation, two individual pieces of information are integrated by weighting each of the two in proportion to its reliability (that is, the inverse variance of the associated probability distribution). The relationship between the individual pieces of information and the integrated information captures what 'statistically optimal information integration' could mean, namely, information is integrated based on a minimum-variance criterion. The same type of relationship can hold not only for visual and tactile information, but for any piece of information associated with a random variable whose distribution has certain mathematical

According to a unificationist, the applicability of a model to several phenomena need not be constrained by causal information for the model to be explanatory. In this article, we remain agnostic about whether a particular unificationist account of explanation fits explanatory practice in cognitive science, and about whether the type of unification afforded by Bayesian modelling to cognitive science fits Kitcher's ([1989]) account of explanation. If Bayesian unification in cognitive science actually fits Kitcher's ([1989]) account, then there would be grounds to support the (independently plausible) ideas that not all adequate explanation in cognitive science should be causal—mechanical, and that not all cognitive scientists are pure causal—mechanical theorists when it comes to what they think of as adequate explanation. We shall not pursue these ideas further, as—recall—the focus of our attention here is on the relationship between causal—mechanical explanation and Bayesian unification.

properties. Drawing on this type of relationship, we can derive descriptions of a wide variety of phenomena, regardless of the details of the particular mechanism producing the phenomenon.

What allows the derivations of all these descriptions is the wide scope of applicability of the linear model for maximum reliability expressed in the language of probability. The scope of applicability of the model is constrained by mathematical results, rather than by evidence about some causal structure. This model is an instance of what Pincock's ([2012]) dubs 'abstract varying' mathematical representations: 'With an abstract varying representation we can bring together a collection of representations in virtue of the mathematics that they share, and it can turn out that the success of this family of representations is partly due to this mathematical similarity' (Pincock [2012], p. 6). So, what unites all the descriptions of phenomena derivable from the linear model for information integration is an underlying mathematical relation, furnished by an abstract, more general mathematical framework—namely, the Bayesian framework—which serves as unifying language that uses probability distributions and Bayesian conditionalization in order to represent uncertainty and update belief in a given hypothesis in light of new information.

Let us conclude this section by considering the claim that the applicability to several phenomena of a model such as the linear model for information integration does not demonstrate by itself that a causal unification of these phenomena is achieved. One way to substantiate it is to examine the types of conclusions made by the studies surveyed in the section above about the mechanism underlying the phenomenon of interest. Ernst and Banks ([2002]) suggest that the neural mechanism of sensory cue-integration need not explicitly calculate the variances (and therefore the weights) associated with visual and tactile estimators for each property and situation. A neural mechanism for Bayesian cue integration—Ernst and Banks ([2002], pp. 432–3) surmise—might compute an estimate of those variances 'through interactions among populations of visual and haptic [that is, tactile] neurons' by taking account of the spread of the distributions of the responses of visual and tactile populations neurons. So, Ernst and Banks did not draw any specific conclusion about the mechanism underlying the perceptual phenomenon they successfully modelled. Rather, they reasoned that if the nervous system implements some form of Bayesian cue integration, then it need not explicitly represent or 'learn' the variance associated with each cue. Alais and Burr ([2004], p. 261) acknowledge that they 'can only guess at the mechanism involved'. Körding and Wolpert ([2004], p. 244) claim that 'the central nervous system [...] employs probabilistic models during sensorimotor learning'. However, this claim is left unsubstantiated. It is only noted that 'a Bayesian view of sensorimotor learning is consistent with neurophysiological studies showing that the brain represents the degree of uncertainty when estimating rewards' ([2004], p. 246). Sorkin et al. ([2001]) as well as Bahrami et al. ([2010]) focused on how group performance depended on the reliability of the members, the group size, the correlation among members' judgements, and the constraints on member interaction. The conclusions that they drew from the application of Bayesian models to group decisions in their experiments did not include any suggestion, nor any hypothesis, about the mechanism underlying group performance. Finally, Knill and Saunders ([2003]) explicitly profess agnosticism about the mechanism underlying their participants (Bayesian) performance. They make it clear right at the beginning that they considered 'the system for estimating surface slant to be a black box with inputs coming from stereo and texture and an output giving some representation of surface orientation' ([2003], p. 2541). Even if a linear model for cue integration successfully matched their participants' performance, they explain, 'psychophysical measurements of cue weights do not, in themselves, tell us much about mechanism. More importantly, we believe that interpreting the linear model as a direct reflection of computational structures built into visual processing is somewhat implausible' ([2003], p. 2556).

At best, therefore, the applicability of the linear model for information integration to several phenomena can motivate questions about underlying mechanisms. It can motivate questions such as how populations of neurons, which might be components of some mechanism of cue integration, through their activities could represent and handle the uncertainty inherent in different sources of information. Also, because the model is not constrained by evidence relevant to some causal hypothesis, its successful applicability to a wide variety of phenomena does not warrant, by itself, that a causal unification of these phenomena is achieved.

In sum, unification in Bayesian cognitive science is most plausibly understood as the product of the mathematics of Bayesian decision theory, rather than of a causal hypothesis concerning how different phenomena are brought about by a single kind of mechanism. If models in cognitive science 'carry explanatory force to the extent, and only to the extent, that they reveal (however dimly) aspects of the causal structure of a mechanism' (Kaplan and Craver [2011], p. 602), then Bayesian models, and Bayesian unification in cognitive science more generally, do not have explanatory force. Rather than addressing the issue of the conditions under which a model is explanatory, we accept that a crucial feature of many adequate explanations in the cognitive sciences is that they reveal aspects of the causal structure of the mechanism that produces the phenomenon to be explained. In light of this plausible claim, we ask a question that we consider to be more fruitful: what sorts of constraints can Bayesian unification place on causal—mechanical explanation in cognitive science? If these constraints contribute to revealing

some relevant aspects of the mechanisms that produce phenomena of interest, then Bayesian unification has genuine explanatory traction.

# 5 Bayesian Unification: What Constraints Are There on Mechanistic Explanation?

There are at least three types of defeasible constraints that Bayesian unification can place on causal–mechanical explanation in cognitive science. The first type of constraint is on mechanism discovery; the second type is on the identification of factors that can be relevant to the phenomena produced by a mechanism; the last type of constraint is on confirmation and selection of competing mechanistic models.

#### 5.1 Unification constrains mechanism discovery

Several philosophers have explored the question of how mechanisms are discovered (Bechtel and Richardson [1993]; Craver and Darden [2001]; Darden and Craver [2002]; Bechtel [2006]; Darden [2006]). If mechanisms consist of spatiotemporally organized components and causal activities, then in order to discover mechanisms we need strategies to identify components, their activities, and how they are spatiotemporally organized. One heuristic approach motivated by Bayesian unification constrains the search space for mechanisms. The strategy of this approach is as follows: if behaviour in a variety of different tasks is well-predicted by a given model, then presume that some features of the model map onto some common features of the neural mechanisms underlying that behaviour.

According to this strategy, the success of a Bayesian model in unifying several behavioural phenomena grounds the presumption that the underlying neural mechanisms possess features that correspond to features of the Bayesian model. Put differently, the success of a given Bayesian model in unifying several behavioural phenomena provides grounds for presuming that there is an isomorphism between the behavioural (or psychophysical) model and the model of the underlying neural mechanism.<sup>9</sup>

This heuristic approach to mechanism discovery is widespread in areas of cognitive science such as computational cognitive neuroscience, where a growing number of theoretical, as well as empirical, studies have started to explore

<sup>&</sup>lt;sup>8</sup> The arguments developed in this section may apply to unifying frameworks used in non-Bayesian cognitive science (for example, the framework of dynamical system theory).

The relationship between the two models need not be isomorphic to ground the heuristic under discussion. A similarity relationship that is weaker than isomorphism can be sufficient, especially when some relevant aspects and degrees of similarity are specified (Teller [2001]; Giere [2004]). The specification of such respects and degrees depends on the question at hand, available background knowledge, and the larger scientific context (Teller [2001]).

how neural mechanisms could implement the types of Bayesian models that unify phenomena displayed in many psychophysical tasks (Rao [2004]; Beck et al. [2008]; Deneve [2008]; Ma et al. [2008]; Vilares and Körding [2011]). The basic idea is to establish a mapping between psychophysics and neurophysiology that could serve as a starting point for investigating how activity in specific populations of neurons can account for the behaviour observed in certain tasks. Typically, the mapping is established by using two different parameterizations of the same type of Bayesian model.

For example, the linear model used to account for a wide range of phenomena in psychophysical tasks includes perceptual weights on different sources of perceptual information that are proportional to the reliability of such sources. If we presume that there is an isomorphism (or similarity relation) between this model and a model of the underlying neural mechanism, then neurons of this underlying mechanism should combine their inputs linearly with neural weights proportional to the reliability of the inputs. While the behavioural model includes Gaussian random variables corresponding to different perceptual cues and parameters corresponding to weights on each perceptual cue, the neural model includes different neural tuning curves and parameters corresponding to weights on each tuning curve. <sup>10</sup> Drawing on this mapping, one prediction is that neural and perceptual weights will exhibit the same type of dependence on cue reliability. This can be determined experimentally, and would provide information relevant to discover neural mechanisms mediating a widespread type of statistical inference.

More concretely, Fetsch *et al.* ([2011]) provide an illustration of how Bayesian unification can constrain the search space for mechanisms, demonstrating one way in which a mapping can be established between psychophysics and neurophysiology. This study asked how multisensory neurons combine their inputs to produce behavioural and perceptual phenomena that require integration of multiple sources of information. To answer this question, Fetsch and colleagues trained macaque monkeys to perform a heading discrimination task, where the monkeys had to make estimations of their heading direction (that is, to the right or to the left) based on a combination of vestibular and visual motion cues with varying degree of noise. Single-neuron activity was recorded from the monkeys' dorsal medial superior temporal area (MSTd), which is a brain area that receives both visual and vestibular neural signals related to self-motion.

Fetsch and colleagues used a standard linear model of information integration, where heading signal was the weighted sum of vestibular and visual heading signals, and the weight of each signal was proportional to its

Neuronal tuning curves are plots of the average firing rate of neurons (or of populations of neurons) as a function of relevant stimulus parameters.

reliability. This model was used to account for the monkeys' behaviour, and to address the question about underlying mechanisms. In exploring the possible neural mechanism, Fetsch and colleagues proceeded in three steps. First, the relevant neural variables were defined in the form of neural firing rates (that is, number of neural spikes per second). These variables replaced the more abstract variables standing for vestibular and visual heading signals in the linear model, which was initially used to account for the behavioural phenomena displayed by their monkeys. Thus, the combined firing rates of MSTd neurons were modelled as:

$$f_{\text{comb}}(\theta, c) = A_{\text{ves}}(c)f_{\text{ves}}(\theta) + A_{\text{vis}}(c)f_{\text{vis}}(\theta),$$
 (10)

where  $f_{\text{comb}}$ ,  $f_{\text{ves}}$ , and  $f_{\text{vis}}$  were the firing rates (as a function of heading and/or noise) of a particular neuron for the combined, vestibular, and visual modality;  $\theta$  denoted heading; c denoted the noise of the visual cue; and  $A_{\text{ves}}$  and  $A_{\text{vis}}$  were neural weights. Second, they described 'at a mechanistic level, how multisensory neurons should combine their inputs to achieve optimal cue integration' (Fetsch *et al.* [2011]). Third, they tested whether the activity of MSTd neurons follows these predictions.

It should be clear that the success of the linear model in unifying phenomena studied at the level of psychophysics does not imply any particular mechanism of information integration. However, when mechanisms are to be discovered, and few (if any) constraints are available on the search space, unificatory success provides a theoretical basis for directly mapping Bayesian models of behaviour onto neural operations. From the assumption that the causal activities of single neurons, captured by their tuning curves, are isomorphic (or similar) to the formal structure of the unifying Bayesian model, precise, testable hypotheses at the neural level follow.

One hypothesis is that to produce cognitive phenomena that require the integration of different sources of information, single neurons transform trains of spikes using a weighted linear summation rule of the type picked out by Equation (4). Another hypothesis is that the neural weights on vestibular and visual neurons are proportional to the reliability of the respective neural signals. By testing these hypotheses, Fetsch *et al.* ([2011], p. 146) provided 'direct evidence for a neural mechanism mediating a simple and widespread form of statistical inference'. They provided evidence that MSTd neurons are components of the mechanism for self-motion perception; that these mechanistic components combine their inputs in a manner that is similar to a weighted linear information-combination rule; and that the activity of populations of neurons in the MSTd underlying such combinations encodes cue reliabilities quickly and automatically, without the need for learning which cue is more reliable.

## 5.2 Unification constrains the identification of relevant mechanistic factors

According to the mechanistic account of explanation, adequate mechanistic explanations describe all and only the relevant components and interactions of a mechanism—those that make a difference as to whether the phenomenon to be explained occurs or not. Identifying which features of a mechanism (which of its components, activities, or spatial and temporal organization) are relevant is far from being unproblematic (see Craver [2007], pp. 139–59; Strevens [2004], [2008], pp. 41–65).

The unification afforded by Bayesian modelling in cognitive science has heuristic value in guiding the identification of relevant mechanistic features. As we saw in Section 3, Bayesian models typically abstract away from the causal features of the concrete systems (or mechanisms) to which they apply: they can be said to be abstract acausal representations. As with other abstract acausal representations, Bayesian models specify the minimal possible amount of factors that entail the phenomenon to be explained. Recall that Bayesian models account for particular phenomena displayed by concrete systems by specifying three ingredients: (i) a likelihood function, which represents the degree to which some observed data are expected given different hypotheses; (ii) a prior probability distribution, which represents the system's degree of confidence regarding the plausibility of different hypotheses; (iii) a loss function, which specifies the cost of making certain decisions or taking certain actions.

Such degree of abstractness allows the same type of model to target several phenomena displayed by different concrete mechanisms—provided that a suitable prior, likelihood, and loss function are specified. The same types of factors (that is, likelihood, prior, and loss function) are sufficient to entail several phenomena produced by different concrete mechanisms. If the same types of factors entail several phenomena displayed by diverse mechanisms, then this supports the idea that some feature common to these mechanisms can be identified such that the entailment relation between the Bayesian model and the phenomena that it accounts would be, at least partly, explained.

This feature would contribute to explaining the entailment relation between the Bayesian model and the phenomena because it would be relevant both to causally producing the phenomena, and to how the probability distributions required by the Bayesian model may be represented and transformed within the brain. The feature would be relevant to causally producing the phenomena in the sense that it would make a difference to whether the phenomena to be explained occurred or not. It would be relevant to how probability distributions may be represented and transformed within the brain in the sense that the feature would make a difference to whether Bayesian inference can be implemented by neural activity or not.

One such feature is the high variability of cortical neurons partly due to external noise (that is, noise associated with variability in the outside world). The responses of cortical neurons evoked by identical external stimuli vary greatly from one presentation of the stimulus to the next, typically with Poisson-like statistics. Ma *et al.* ([2006], p. 1432) identified this feature of cortical neurons as relevant to whether Bayesian inference can be implemented by neural activity. It was shown that the Poisson-like form of neural spike variability 'implies that populations of neurons automatically represent probability distributions over the stimulus', which they called 'probabilistic population code'. This coding scheme would then 'allow neurons to represent probability distributions in a format that reduces optimal Bayesian inference to simple linear combinations of neural activities' (Ma *et al.* ([2006], p. 1432; on alternative coding schemes, see Fiser *et al.* [2010]).

This feature of cortical neurons is relevant not only to whether Bayesian inference can be implemented by neural activity, but also to the causal production of phenomena such as those displayed by people in cue combination tasks. With an artificial neural network, Ma and colleagues demonstrated that if the distribution of the firing activity of a population of neurons is approximately Poisson, then a broad class of Bayesian inference reduces to simple linear combinations of populations' neural activities. Such activities could be at least partly responsible for the production of the phenomena displayed in cue combination tasks.

This study illustrates how Bayesian unification constrains the identification of a relevant feature of a mechanism. Ma *et al.* ([2006]) relied on the finding that the same type of Bayesian model unifies several phenomena displayed in a variety of psychophysical tasks to claim that neurons 'must represent probability distributions' and 'must be able' to implement Bayesian inference ([2006], p. 1432). Thus, they considered which feature of neural mechanisms is such that it could, at least partly, explain the entailment relation between the weighted, linear Bayesian model and the phenomena for which it accounts. Poisson-like neural noise was identified as a mechanistic feature that may be necessary for neural mechanisms to represent probability distributions and implement Bayesian inference.

Ma and colleagues use 'Poisson-like' to refer to the exponential family of distributions with linear sufficient statistic. The Poisson distribution is used to model the number of discrete events occurring within a given time interval. The mean of a Poisson-distributed random variable is roughly equal to its variance. Accordingly, if the spike count of a neuron follows Poisson-like statistics, then the neuron's firing rate variance is roughly equal to its mean firing rate.

# 5.3 Unification constrains confirmation of competitive mechanistic models

It has been claimed that unification is relevant to confirmation as it is relevant to identifying which of several competing models is the most predictively accurate; more unified models are then preferable to disunified models, other things being equal (Forster and Sober [1994]; Sober [2003]). It has also been claimed that unification is relevant to confirmation because it can render disparate phenomena informationally relevant to each other (Myrvold [2003]) and because the unifying power of a family of abstract, varying mathematical representations allows for transfer of evidential support from one model in the family to another (Pincock [2012], Chapter 1.3).

Unification can also be relevant to confirmation of a mechanistic model. Specifically, Bayesian unification can be relevant to identifying which one among competing mechanistic models of a target cognitive phenomenon should be preferred. If we want to judge which one of the mechanistic models M1 and M2 is more adequate when available data, D1, confirm M1 and disconfirm M2, and D2 confirm M2 and disconfirm M1, the fact that M2 and D2 are coherent with a unifying model, U, while M1 and D1 are not provides us with evidence in favour of M2 (for a technical discussion of this point in the framework of Bayesian confirmation theory, see the Appendix).

To articulate this point in the light of a concrete example, let us consider two competing models of the mechanism of multisensory integration. According to the first model, put forward by Stein and Meredith ([1993]), the response of neurons to information delivered by multiple sensory modalities (that is, their multimodal response) is generally greater than the sum of their responses to information delivered by single sensory modalities (that is, their unimodal response). Hence, multimodal responses should generally exhibit superadditivity, which suggests that the mechanism of multisensory integration uses some non-linear combination operation to combine different modality-specific pieces of information. A lack of superadditive effect in a given neural circuit should then be taken as evidence for a lack of multisensory integration (Calvert [2001]; see also Beauchamp [2005]; Laurienti *et al.* [2005]; Stanford and Stein [2007]).

According to the alternative model, put forward by Ma *et al.* ([2006]), multimodal responses are generally the sum of the responses to the unisensory inputs, provided that the variability of multisensory neurons is Poisson-like. Multisensory responses should generally exhibit additivity (or subadditivity due to additivity minus a baseline shift). A lack of superadditive effect in a given neural circuit should not be taken as evidence for a lack of multisensory integration. Rather, additive (or subadditive) effects should be taken as evidence for multisensory integration.

Now, both superadditive and additive or subadditive neural responses have been found during neurophysiological, as well as functional, neuroimaging studies of multisensory integration (for recent reviews, see Stein and Stanford [2008]; Klemen and Chambers [2012]; see also Angelaki *et al.* [2009]). If the empirical data do not clearly favour either of the two models, then the fact that one model, along with the empirical data confirming it, coheres with a more abstract unifying model is evidence in favour of that model over the alternative. <sup>12</sup> Generally, coherence of a mechanistic model with a more abstract unifying model boosts confirmation of that model partly because it bears on its fruitfulness, where the fruitfulness of a model measures the number and importance of theoretical and practical results it can produce. A model is fruitful if it suggests further research that can furnish theoretical insights and/or afford practical applications.

Ma *et al.*'s ([2006]) model of multisensory integration is coherent with the weighted linear Bayesian model that accounts for psychophysical results from studies of several cognitive phenomena. Instead, the alternative model that predicts superadditive responses underlain by non-linear operations for multisensory integration is not coherent with the Bayesian model, or with any other equally unifying abstract model. In fact, the construction of such models was driven by piecemeal empirical findings from neural, perceptual, and behavioural studies, rather than by defining the computational problem underlying a phenomenon of interest (Stein and Meredith [1993]).

Ma and colleagues showed exactly how a linear combination of different sources of information can be implemented in a neural network of conductance-based integrate-and-fire neurons, where patterns of neural populations' activity encoded the uncertainty about each piece of information. This model thus places the mechanism of multisensory integration within a broad and encompassing framework, which allows us to formulate precise, testable hypotheses about how the neural operations of the mechanism of multisensory integration relate to the probabilistic operations postulated by the abstract Bayesian model unifying behavioural-level phenomena (Ma and Pouget [2008]).

When some of the assumptions (for example, Poisson-like variability) or predictions (for example, additive multisensory response) of the mechanistic model are violated, its coherence relations with the abstract unifying Bayesian model provides us with a basis to figure out quantitatively what the sources of these violations might be. Ma *et al.*'s ([2006]) model, for instance, predicts that neural synaptic weights during multisensory cue integration should be independent of the cue reliability: populations of neurons combine their inputs

Here 'coherence' can be understood, intuitively, as 'how well a body of belief "hangs together" (BonJour [1985], p. 93]). For more precise explications of coherence, see (Shogenji [1999]; Bovens and Hartmann [2003]; Thagard [2007]).

while maintaining fixed weights. This prediction was violated by Fetsch *et al.*'s ([2011]) empirical results, which indicate that neurons in the MSTd combine their inputs linearly, but with weights dependent on cue reliability—as the more abstract unifying model postulates. Taking account of the coherence relations between the abstract unifying model, Ma *et al.*'s mechanistic model, and available evidence about MSTd's neurons firing statistics, Fetsch and collaborators were able to characterise quantitatively the source of the violation—that is, the assumption that cue reliability has multiplicative effects on neural firing rate, which is not the case for MSTd neurons—and to identify how Ma *et al.*'s model should be revised so that it would predict reliability-dependent neural weights (see also Angelaki *et al.* [2009]). Coherence of a mechanistic model such as Ma *et al.*'s ([2006]) with another more abstract, unifying Bayesian model can then boost its confirmation as well as fruitfulness, thereby providing reason to prefer it over competitors.

#### 6 Conclusion

Given that there are many hundreds of cognitive phenomena, and that different approaches and models will probably turn out to be the most explanatorily useful for some of these phenomena but not for others—even if some grand Bayesian account such as Friston's ([2010]) proves correct in some sense—it is doubtful that any Bayesian account will be compatible with all types of causal mechanism underlying those phenomena.

Informed by this observation, the present article has made two contributions to existing literature in philosophy and cognitive science. First, it has argued that Bayesian unification is not obviously linked to causal–mechanical explanation: unification in Bayesian cognitive science is driven by the mathematics of Bayesian decision theory, rather than by some causal hypothesis concerning how different phenomena are brought about by a single type of mechanism. Second, Bayesian unification can place fruitful constraints on causal–mechanical explanation. Specifically, it can place constraints on mechanism discovery, on the identification of relevant mechanistic features, and on confirmation of competitive mechanistic models.

### Acknowledgements

We are grateful to Luigi Acerbi, Vincenzo Crupi, Jonah Schupbach, Peggy Seriès, and to two anonymous referees for this journal for encouragement, constructive comments, helpful suggestions, and engaging discussions. The work on this project was supported by the Deutsche Forschungsgemeinschaft as part of the priority programme 'New Frameworks of Rationality'

([SPP 1516]) to Matteo Colombo and Stephen Hartmann, and the Alexander von Humboldt Foundation to Stephen Hartmann.

Matteo Colombo Tilburg Center for Logic, Ethics and Philosophy of Science Tilburg University, 5000 LE Tilburg The Netherlands m.colombo@uvt.nl

Stephan Hartmann Munich Center for Mathematical Philosophy LMU Munich, 80539 Munich Germany s.hartmann@lmu.de

#### **Appendix**

In this Appendix, we provide a confirmation-theoretical analysis of the situation discussed in Section 4.3. The goal of this analysis is to make the claims made in Section 4.3 plausible from a Bayesian point of view. Our goal is not to provide a full Bayesian analysis of the situation discussed; such a discussion would be beyond the purpose of the present article.

We proceed in three steps. In the first step, we analyse the situation where we have two models,  $M_1$  and  $M_2$ , and two pieces of evidence,  $D_1$  and  $D_2$ . This situation is depicted in the Bayesian Network in Figure A1.<sup>13</sup> To complete it, we set for i = 1, 2:

$$P(M_{i}) = m_{i},$$

$$P(D_{i}|M_{1}, M_{2}) = \alpha_{i}, P(D_{i}|M_{1}, \neg M_{2}) = \beta_{i},$$

$$P(D_{i}|\neg M_{1}, M_{2}) = \gamma_{i}, P(D_{i}|\neg M_{1}, \neg M_{2}) = \delta_{i}.$$
(A.1)

Following the discussion in Section 4.3, we make four assumptions: (1)  $D_1$  confirms  $M_1$ . (2)  $D_2$  confirms  $M_2$ . (3)  $D_1$  disconfirms  $M_2$ . (4)  $D_2$  disconfirms  $M_1$ . Assumption (1) implies that the likelihood ratio

$$L_{1,1} := \frac{P(D_1 | \neg M_1)}{P(D_1 | M_1)} < 1. \tag{A.2}$$

Assumption (2) implies that

For a straight-forward exposition (for philosophical applications) of the relevant bits and pieces of the theory of Bayesian networks, see (Bovens and Hartmann [2003], Chapter 3).

$$L_{2,2} := \frac{P(D_2|\neg M_2)}{P(D_2|M_2)} < 1. \tag{A.3}$$

Assumption (3) implies that

$$L_{1,2} := \frac{P(D_1 | \neg M_2)}{P(D_1 | M_2)} > 1. \tag{A.4}$$

Finally, assumption (4) implies that

$$L_{2,1} := \frac{P(D_2|\neg M_1)}{P(D_2|M_1)} > 1. \tag{A.5}$$

It is easy to show (proof omitted) that assumptions (1)-(4) imply the following two necessary conditions have to hold if  $m_1$  can take values close to 0 and  $m_2$  can take values close to 1 (which is reasonable for the situation we consider here): (i)  $\alpha_1$ ,  $\delta_1 > \gamma_1$ , (ii)  $\alpha_2$ ,  $\delta_2 < \gamma_2$ . We now set

$$\alpha_1 = 0.6, \beta_1 = 0.4, \gamma_1 = 0.3, \delta_1 = 0.5,$$

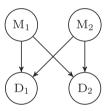
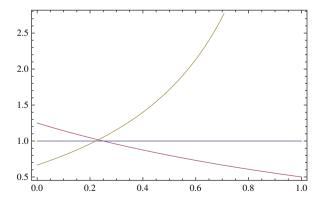
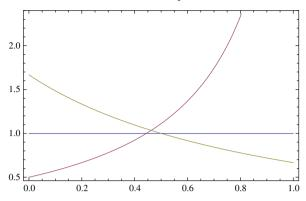


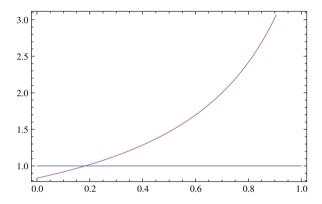
Figure A1. The Bayesian network considered in the first step.



**Figure A2.**  $L_{1,1}$  (decreasing curve) and  $L_{2,1}$  (increasing curve) as a function of  $m_2$  for the parameters from Equation (A.6).



**Figure A3.**  $L_{2,2}$  (increasing curve) and  $L_{1,2}$  (decreasing curve) as a function of  $m_1$  for the parameters from Equation (A.6).



**Figure A4.**  $L_{0,1}$  as a function of  $m_2$  for the parameters from Equation (A.6).

$$\alpha_2 = 0.1, \beta_2 = 0.6, \gamma_2 = 0.8, \delta_2 = 0.4,$$
 (A.6)

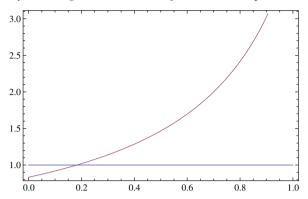
and plot  $L_{1,1}$  and  $L_{2,1}$  as a function of  $m_2$  (Figure A2) and  $L_{2,2}$  and  $L_{1,2}$  as a function of  $m_1$  (Figure A3). We see that  $D_1$  confirms  $M_1$  for  $m_2 > 0.25$  and that  $D_2$  disconfirms  $M_1$  for  $m_2 > 0.22$ . We also see that  $D_2$  confirms  $M_2$  for  $m_1 < 0.44$  and that  $D_1$  disconfirms  $M_2$  for  $m_1 < 0.5$ .

Let us now study when the 'total evidence', that is,  $D_0 := D_1 \wedge D_2$ , confirms  $M_1$  and when  $D_0$  confirms  $M_2$ . To do so, we plot

$$L_{0,1} := \frac{P(D_0|\neg M_1)}{P(D_0|M_1)} \tag{A.7}$$

as a function of  $m_2$  (Figure A4) and

$$L_{0,2} := \frac{P(D_0 | \neg M_2)}{P(D_0 | M_2)} \tag{A.8}$$



**Figure A5.**  $L_{0,2}$  as a function of  $m_1$  for the parameters from Equation (A.6).

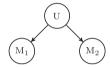


Figure A6. The Bayesian network considered in the second step.

as a function of  $m_1$  (Figure A5) for the parameters from Equation (A.6). We see that  $D_0$  confirms  $M_1$  for  $m_2 < 0.18$  and that  $D_0$  confirms  $M_2$  for  $m_1 < 0.18$ . That is, for  $m_2 > 0.18$ , the total evidence  $D_0$  always disconfirms  $M_1$ .

In the second step, we introduce a unifying theory, U. U is negatively correlated with  $M_1$  and positively correlated with  $M_2$ . This situation is depicted in the Bayesian network in Figure A6.

To complete this network, we set for i = 1, 2

$$P(U) = u, P(M_i|U) = p_i, P(M_i|\neg U) = q_i,$$
 (A.9)

with  $p_1 < q_1$  and  $p_2 > q_2$ .

To be more specific, let us set

$$p_1 = 0.1, q_1 = 0.4, p_2 = 0.7, q_2 = 0.4.$$
 (A.10)

As  $m_i = up_i + (1-u)q_i$  for i = 1, 2, we see that the prior probability  $m_1$  decreases from 0.4 to 0.1 as u increases from 0 to 1. At the same time,  $m_2$  increases from 0.4 to 0.7. Note that we assume that both models, that is,  $M_1$  and  $M_2$ , have the same prior probability, namely, 0.4. That is, in the absence of a unifying theory,  $M_1$  and  $M_2$  are equally probable.

In the third step, we combine the Bayesian networks in Figure A1 and Figure A6 and obtain the Bayesian nework in Figure A7. The probability distribution is the same as before, that is, we assume Equations (A.1), (A.6), (A.9), and (A.10).

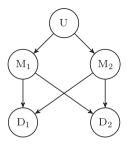
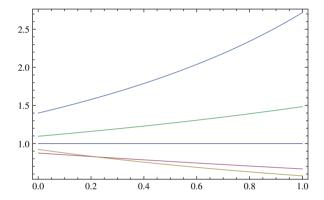


Figure A7. The Bayesian network considered in the third step.



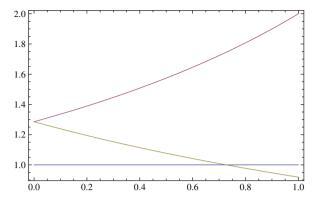
**Figure A8.**  $L_{1,1}$ ,  $L_{2,2}$ ,  $L_{1,2}$  and  $L_{2,1}$  as a function of u for the parameters from Equation (A.6) and Equation (A.10). At u = 1, the order of the curves is, from top to bottom,  $L_{2,1}$ ,  $L_{1,2}$ ,  $L_{1,1}$ ,  $L_{2,2}$ .

Figure A8 shows  $L_{1,1}$  and  $L_{2,2}$  (lower two curves) as well as  $L_{1,2}$  and  $L_{2,1}$  (upper two curves) as a function of u. We see that in this part of the parameter space,  $D_1$  confirms  $M_1$ ,  $D_2$  confirms  $M_2$ ,  $D_1$  disconfirms  $M_2$ , and  $D_2$  disconfirms  $M_1$ .

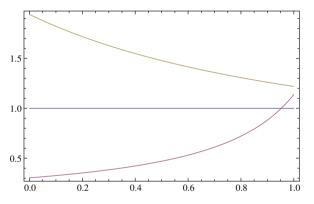
Figure A9 shows  $L_{0,2}$  and  $L_{0,2}$  as a function of u. We see that for these parameters,  $D_0$  always disconfirms  $M_1$ . We also see that  $D_0$  disconfirms  $M_2$  for u < 0.73 and that  $D_0$  confirms  $M_2$  for u > 0.73.

To complete our discussion, we show that the information set  $S_1 := \{U, M_1, D_1\}$  is incoherent, whereas the information set  $S_2 := \{U, M_2, D_2\}$  is coherent for the parameters used above. To do so, we consider Shogenji's ([1999]) measure of coherence, which is defined as follows:

$$coh_S(S_1) := \frac{P(U, M_1, D_1)}{P(U) P(M_1) P(D_1)},$$
(A.11)



**Figure A9.**  $L_{0,1}$  (increasing curve) and  $L_{0,2}$  (decreasing curve) as a function of u for the parameters from Equation (A.6) and Equation (A.10).



**Figure A10.**  $coh_S(S_1)$  (increasing curve) and  $coh_S(S_2)$  (decreasing curve) as a function of u for the parameters from Equation (A.6) and Equation (A.10).

$$coh_S(S_2) := \frac{P(U, M_2, D_2)}{P(U) P(M_2) P(D_2)}.$$
 (A.12)

An information set, S, is coherent if and only if  $coh_S(S) > 1$  and incoherent if  $coh_S(S) < 1$ . Figure A10 shows  $coh_S(S_1)$  (lower curve) and  $coh_S(S_2)$  (upper curve), and we see that  $S_1$  is (mostly) incoherent while  $S_2$  is (always) coherent.

One also sees from Figure A10 that  $coh_S(S_1) > 1$  for large values of u. We take this to be a misleading artefact of the Shogenji measure, which is known to have problems with information sets of more than two propositions (for a discussion, see Schupbach [2011]). Besides Schupbach's modification of Shogenji's measure, a more thorough analysis might also want to consider other coherence measures discussed in the literature (for references, see

Bovens and Hartmann [2003]; Schupbach [2011]). A more complete analysis will also examine other parts of the parameter space and derive analytical results. We leave this for another occasion.

#### References

- Alais, D. and Burr, D. [2004]: 'The Ventriloquist Effect Results from Near-optimal Bimodal Integration', *Current Biology*, **14**, pp. 257–62.
- Anderson, J. [1991]: 'The Adaptive Nature of Human Categorization', *Psychology Review*, **98**, pp. 409–29.
- Angelaki, D. E., Gu, Y. and De Angelis, G. C. [2009]: 'Multisensory Integration: Psychophysics, Neurophysiology, and Computation', *Current Opinion in Neurobiology*, 19, pp. 452–8.
- Bahrami, B., Olsen, K., Latham, P. E., Roepstorff, A., Rees, G. and Frith, C. D. [2010]: 'Optimally Interacting Minds', *Science*, **329**, pp. 1081–5.
- Baker, C. L., Saxe, R. R. and Tenenbaum, J. B. [2011]: 'Bayesian Theory of Mind: Modeling Joint Belief-Desire Attribution', in L. Carlson, C. Hoelscher and T. F. Shipley (eds), Proceedings of the 33rd Annual Conference of the Cognitive Science Society, Austin, TX: Cognitive Science Society, pp. 2469-74.
- Beauchamp, M. S. [2005]: 'Statistical Criteria in fMRI Studies of Multisensory Integration', *Neuroinformatics*, **3**, pp. 93–113.
- Bechtel, W. [2006]: *Discovering Cell Mechanisms: The Creation of Modern Cell Biology*, Cambridge: Cambridge University Press.
- Bechtel, W. and Richardson, R. C. [1993]: Discovering Complexity: Decomposition and Localization as Strategies in Scientific Research, Princeton, NJ: Princeton University Press.
- Beck, J. M., Ma, W. J., Kiani, R., Hanks, T. D., Churchland, A. K., Roitman, J. D., Shadlen, M. N., Latham, P. E. and Pouget, A. [2008]: 'Bayesian Decision Making with Probabilistic Population Codes', *Neuron*, **60**, pp. 1142–5.
- Beierholm, U., Körding, K. P., Shams, S. and Ma, W. J. [2008]: 'Comparing Bayesian Models for Multisensory Cue Combination without Mandatory Integration', in J. Platt, D. Koller, Y. Singer and S. Roweis (eds), Advances in Neural Information Processing Systems, Volume 20, Cambridge, MA: MIT Press, pp. 81–8.
- BonJour, L. [1985]: *The Structure of Empirical Knowledge*, Cambridge, MA: Harvard University Press.
- Bovens, L. and Hartmann, S. [2003]: *Bayesian Epistemology*, Oxford: Oxford University Press.
- Bowers, J. S. and Davis, C. J. [2012a]: 'Bayesian Just-So Stories in Psychology and Neuroscience', *Psychological Bulletin*, 138, pp. 389–414.
- Bowers, J. S. and Davis, C. J. [2012b]: 'Is that What Bayesians Believe? Reply to Griffiths, Chater, Norris, and Pouget (2012)', *Psychological Bulletin*, **138**, pp. 423–6.
- Calvert, G. A. [2001]: 'Crossmodal Processing in the Human Brain: Insights from Functional Neuroimaging Studies', *Cerebral Cortex*, **11**, pp. 1110–23.
- Clark, A. [2013]: 'Whatever Next? Predictive Brains, Situated Agents, and the Future of Cognitive Science', *Behavioral and Brain Science*, **36**, pp. 181–253.

- Colombo, M. and Seriès, P. [2012]: 'Bayes in the Brain: On Bayesian Modelling in Neuroscience', *British Journal for Philosophy of Science*, **63**, pp. 697–723.
- Craver, C. F. and Darden, L. [2001]: 'Discovering Mechanisms in Neurobiology: The Case of Spatial Memory', in P. K. Machamer, R. Grush and P. McLaughlin (eds), Theory and Method in the Neurosciences, Pittsburgh, PA: University of Pittsburgh Press, pp. 112–37.
- Craver, C. F. [2007]: Explaining the Brain, Oxford: Oxford University Press.
- Danks, D. [2007]: 'Theory Unification and Graphical Models in Human Categorization', in A. Gopnik and L. Schulz (eds), Causal Learning: Psychology, Philosophy, and Computation, New York: Oxford University Press, pp. 173–89.
- Darden, L. [2006]: Reasoning in Biological Discoveries, Cambridge: Cambridge University Press.
- Darden, L. and Craver, C. F. [2002]: 'Strategies in the Interfield Discovery of the Mechanism of Protein Synthesis', Studies in History and Philosophy of Biological and Biomedical Sciences, 33, pp. 1–28.
- Deneve, S. [2008]: 'Bayesian Spiking Neurons I: Inference', *Neural Computation*, **20**, pp. 91–117.
- Eberhardt, F. and Danks, D. [2011]: 'Confirmation in the Cognitive Sciences: The Problematic Case of Bayesian Models', *Minds and Machines*, **21**, pp. 389–410.
- Ernst, M. O. and Banks M. S. [2002]: 'Humans Integrate Visual and Haptic Information in a Statistically Optimal Fashion', *Nature*, **415**, pp. 429–33.
- Fetsch, C. R., Pouget, A., Deangelis, G. C. and Angelaki, D. E. [2011]: 'Neural Correlates of Reliability-Based Cue Weighting during Multisensory Integration', *Nature Neuroscience*, 15, pp. 146–54.
- Fletcher P. C. and Frith, C. D. [2009]: 'Perceiving is Believing: A Bayesian Approach to Explaining the Positive Symptoms of Schizophrenia', *Nature Review Neuroscience*, **10**, pp. 48–58.
- Fiser, J., Berkes, B., Orbán, G. and Lengyel, M. [2010]: 'Statistically Optimal Perception and Learning: From Behavior to Neural Representations', *Trends in Cognitive Sciences*, 14, pp. 119–30.
- Forster, M. and Sober, E. [1994]: 'How to Tell when Simpler, More Unified, or Less *ad hoc* Theories Will Provide More Accurate Predictions', *British Journal for the Philosophy of Science*, **45**, pp. 1–35.
- Friedman, M. [1974]: 'Explanation and Scientific Understanding', Journal of Philosophy, 71, pp. 5–19.
- Friston, K. [2009]: 'The Free-Energy Principle: A Rough Guide to the Brain?', *Trends in Cognitive Sciences*, **13**, pp. 293–301.
- Friston, K. [2010]: 'The Free-Energy Principle: A Unified Brain Theory?', *Nature Review Neuroscience*, **11**, pp. 127–38.
- Giere, R. [2004]: 'How Models Are Used to Represent Reality', *Philosophy of Science*, 71, pp. S742–52.
- Goldwater, S., Griffiths, T. L. and Johnson, M. [2009]: 'Bayesian Framework for Word Segmentation: Exploring the Effects of Context', *Cognition*, **112**, pp. 21–54.

- Griffiths, T. L., Chater, N., Kemp, C., Perfors, A. and Tenenbaum, J. B. [2010]: 'Probabilistic Models of Cognition: Exploring Representations and Inductive Biases', *Trends in Cognitive Sciences*, **14**, pp. 357–64.
- Griffiths, T. L., Chater, N., Norris, D. and Pouget, A. [2012]: 'How the Bayesians Got Their Beliefs (and What Those Beliefs Actually Are): Comments on Bower and Davis (2012)', *Psychological Bulletin*, 138, pp. 415–22.
- Griffiths, T. L. and Tenenbaum, J. B. [2006]: 'Optimal Predictions in Everyday Cognition', *Psychological Science*, **17**, pp. 767–73.
- Griffiths, T. L. and Tenenbaum, J. B. [2009]: 'Theory-Based Causal Induction', *Psychological Review*, **116**, pp. 661–716.
- Hartmann, S. and Sprenger, J. [2010]: 'The Weight of Competence under a Realistic Loss Function', *Logic Journal of the IGPL*, **18**, pp. 346–52.
- Hohwy, J. [2013]: The Predictive Mind, Oxford: Oxford University Press.
- Jones, M. and Love, B. C. [2011]: 'Bayesian Fundamentalism or Enlightenment? On the Explanatory Status and Theoretical Contributions of Bayesian Models of Cognition', *Behavioral and Brain Sciences*, 34, pp. 169–88.
- Kaplan, D. M. and Craver, C. F. [2011]: 'The Explanatory Force of Dynamical and Mathematical Models in Neuroscience: A Mechanistic Perspective', *Philosophy of Science*, 78, pp. 601–27.
- Kitcher, P. [1989]: 'Explanatory Unification and the Causal Structure of the World', in P. Kitcher and W. Salmon (eds), Scientific Explanation, Minneapolis: University of Minnesota Press, pp. 410–505.
- Klemen, J. and Chambers, C. D. [2012] 'Current Perspectives and Methods in Studying Neural Mechanisms of Multisensory Interactions', *Neuroscience and Biobehavioral Reviews*, 36, pp. 111–33.
- Knill, D. C. and Pouget, A. [2004]: 'The Bayesian Brain: The Role of Uncertainty in Neural Coding and Computation', *Trends in Neurosciences*, 27, pp. 712–19.
- Knill, D. C. and Richards, W. [1996]: Perception as Bayesian Inference, New York, NY: Cambridge University Press.
- Knill, D. C. and Saunders, J. A. [2003]: 'Do Humans Optimally Integrate Stereo and Texture Information for Judgments of Surface Slant?', Vision Research, 43, pp. 2539–58.
- Körding, K. P. and Wolpert, D. M. [2004]: 'Bayesian Integration in Sensorimotor Learning', *Nature*, 427, pp. 244–7.
- Kruschke, J. K. [2006]: 'Locally Bayesian Learning with Applications to Retrospective Revaluation and Highlighting', *Psychological Review*, **113**, pp. 677–99.
- Laurienti, P. J., Perrault, T. J., Stanford, T. R., Wallace, M. T. and Stein, B. E. [2005]: 'On the Use of Superadditivity as a Metric for Characterizing Multisensory Integration in Functional Neuroimaging Studies', *Experimental Brain Research*, 166, pp. 289–97.
- Ma, W. J., Beck, J. M., Latham, P. E. and Pouget, A. [2006]: 'Bayesian Inference with Probabilistic Population Codes', *Nature Neuroscience*, **9**, pp. 1432–8.
- Ma, W. J., Beck, J. M. and Pouget, A. [2008]: 'Spiking Networks for Bayesian Inference and Choice', *Current Opinion in Neurobiology*, 18, pp. 217–22.

- Ma, W. J. and Pouget A. [2008]: 'Linking Neurons to Behavior in Multisensory Perception: A Computational Review', *Brain Research*, **1242**, pp. 4–12.
- Marr, D. [1982]: Vision: A Computational Investigation into the Human Representation and Processing of Visual Information, New York: Freeman.
- Morrison, M. [2000]: Unifying Scientific Theories, Cambridge: Cambridge University Press.
- Myrvold, W. C. [2003]: 'A Bayesian Account of the Virtue of Unification', *Philosophy of Science*, 70, pp. 399–23.
- Oaksford, M. and Chater, N. [2007]: *Bayesian Rationality: The Probabilistic Approach to Human Reasoning*, Oxford: Oxford University Press.
- Oruç, I., Maloney, L. T. and Landy, M. S. [2003]: 'Weighted Linear Cue Combination with Possibly Correlated Error', Vision Research, 43, pp. 2451–68.
- Pearl, J. [2000]: Causality: Models Reasoning and Inference, Cambridge University Press.
- Perfors, A., Tenenbaum, J. B. and Regier, T. [2011]: 'The Learnability of Abstract Syntactic Principles', *Cognition*, **118**, pp. 306–38.
- Pincock, C. [2012]: Mathematics and Scientific Representation, New York: Oxford University Press.
- Rao, R. P. N. [2004]: 'Bayesian Computation in Recurrent Neural Circuits', *Neural Computation*, **16**, pp. 1–38.
- Sanborn, A., Griffiths, T. L. and Navarro, D. [2010]: 'Rational Approximations to Rational Models: Alternative Algorithms for Category Learning', *Psychological Review*, 117, pp. 1144–67.
- Schupbach, J. N. [2011]: 'New Hope for Shogenji's Coherence Measure', *British Journal for the Philosophy of Science*, **62**, pp. 125–42.
- Shogenji, T. [1999]: 'Is Coherence Truth-Conducive?', Analysis, 59, pp. 338-45.
- Sober, E. [2003]: 'Two Uses of Unification', in F. Stadler (ed.), The Vienna Circle and Logical Empiricism, Dordrecht: Kluwer, pp. 205–16.
- Sorkin, R. D., Hays, C. J. and West, R. [2001]: 'Signal-Detection Analysis of Group Decision Making', *Psychological Review*, 108, pp. 183–203.
- Stanford, T. R. and Stein, B. E. [2007]: 'Superadditivity in Multisensory Integration: Putting the Computation in Context', *Neuroreport*, **18**, pp. 787–91.
- Stein, B. E. and Meredith, M. A. [1993]: The Merging of the Senses, Cambridge, MA: MIT Press.
- Stein, B. E. and Stanford, T. R. [2008]: 'Multisensory Integration: Current Issues from the Perspective of the Single Neuron', *Nature Review Neuroscience*, **9**, pp. 255–66.
- Strevens, M. [2004]: 'The Causal and Unification Accounts of Explanation Unified—Causally', *Noûs*, **38**, pp. 154–76.
- Strevens, M. [2008]: Depth: An Account of Scientific Explanation, Cambridge, MA: Harvard University Press.
- Teller, P. [2001]: 'Twilight of the Perfect Model', Erkenntnis, 55, pp. 393–415.
- Tenenbaum, J. B., Kemp, C., Griffiths, T. L., and Goodman, N. D. [2011]: 'How to Grow a Mind: Statistics, Structure, and Abstraction', *Science*, **331**, pp. 1279–85.

- Thagard, P. [2007]: 'Coherence, Truth, and the Development of Scientific Knowledge', *Philosophy of Science*, **74**, pp. 28–47.
- Trommershäuser, J., Körding, K. and Landy, M. [2011]: *Sensory Cue Integration*, Oxford: Oxford University Press.
- Vilares, I. and Körding, K. [2011]: 'Bayesian Models: The Structure of the World, Uncertainty, Behavior, and the Brain', Annals of the New York Academy of Sciences, 1224, pp. 22–39.
- Weiss, Y., Simoncelli, E. P. and Adelson, E. H. [2002]: 'Motion Illusions as Optimal Percepts', *Nature Neuroscience*, **5**, pp. 598–604.
- Wolpert, D. M. and Landy, M. S. [2012]: 'Motor Control Is Decision-Making', *Current Opinion in Neurobiology*, **22**, pp. 996–1003.
- Xu, F. and Tenenbaum, J. B. [2007]: 'Word Learning as Bayesian Inference', Psychological Review, 114, pp. 245–72.